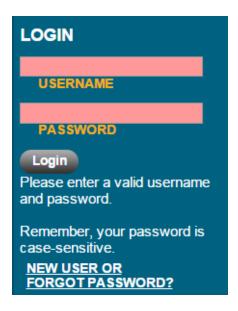


Schooltool – Parent Portal Quick Reference Guide



Log into Schooltool

A new school**tool** account username and password will be generated for your use. Your email will be your username.

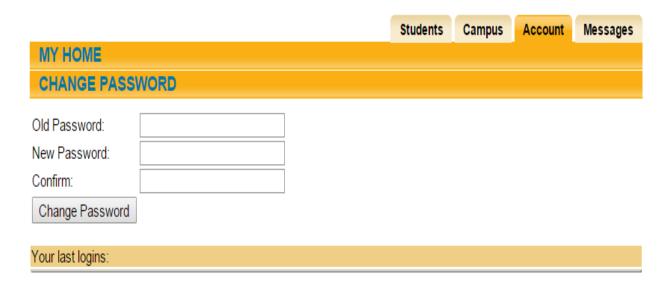


Login to school**tool** using your email address as your username and the password that is sent to you in the email.

Link to website: https://lyncourt.schooltool.cnyric.org/schooltoolweb/

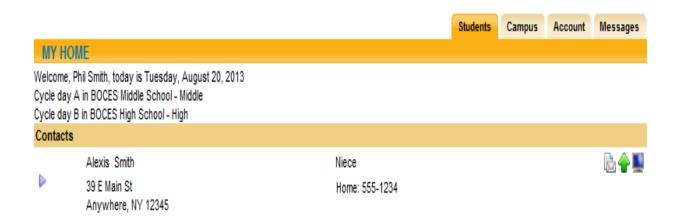
or go to http://www.lyncourtschool.org/ and click on Schooltool link at the top right corner.

Once you have logged in, you may use the "Accounts" tab at any time to see your last login time and to change your password.



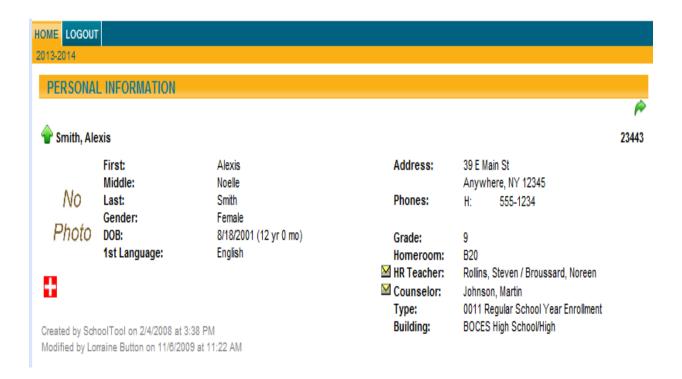
Students tab:

Displays all children attached to the parent/guardian. A parent may have the right to click on a student's select button , to see all of the student's details.



Students details

• Displays all student data



Contact tab:

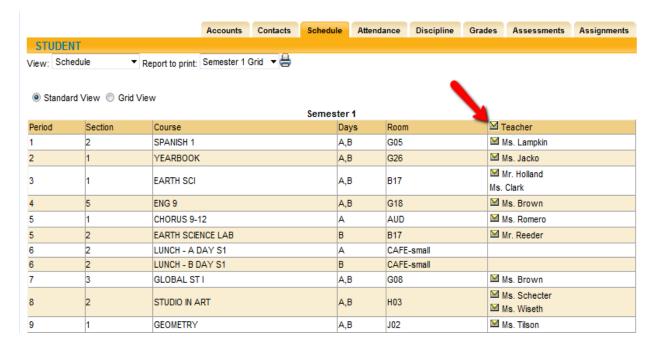
- Displays all contacts that have been added for your student
- Displays contact(s) relationship to the student
- Displays contact(s) address
- Displays contact telephone numbers
- Displays enrolled siblings



Schedule tab:

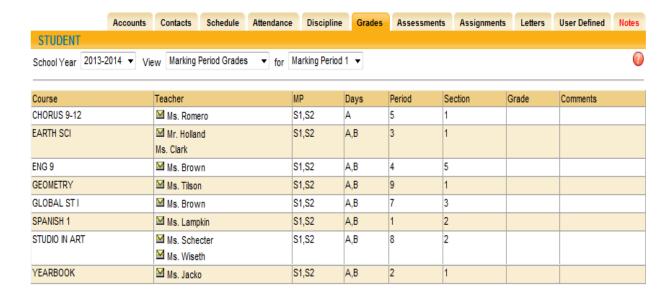
Displays the student schedule

 Email a teacher by clicking on the envelope icon by the teacher's name. You may also email all of your student's teachers together by clicking on the icon next to the word "Teacher" in the header (as shown below)



Grades tab:

- Displays marking period grades
- If you wish to view a different Marking Period, choose it from the dropdown Marking Period list
- Email a teacher by clicking on the envelope icon by the teacher's name



Assignments tab:

- For middle and high school students, displays assignments for all teachers who use the Schooltool grade book
- Sort the assignments by clicking on the column titles; Course Name, Assignment Name, Assignment Date, Max Points or Teacher Name
- Filter the assignments by choosing the dropdown from the Courses list

